
MERANTI FIBREWOOD WESTERN RED CEDAR BIFOLD HI-INSUL

BIFOLD LOUVRE DOORS | LOUVRE DOORS

www.plantation.co.nz











Open Louvres Doors

BIFOLD AND LOUVRE DOORS

If you're after that professional finishing edge to your interior, then follow those in the trade and choose Louvre and Bifolds by Plantation Doors. Designed for those who require a personal touch to their interior, these doors are classic and create an interesting visual appeal.

Not only do these doors look great but they are very practical and allow continuous air flow to reduce humidity build up especially in cupboards and wardrobes. Just think, no more mildew on wardrobe clothing.


Plantation doors are available in Radiata Pine pre-sanded ready to paint, varnish or stain and are particularly suited to wardrobes, cupboards, kitchen pantries, bathrooms and bedrooms.

The construction is substantial with heavy duty stiles, one piece timber and rails for stability. Bifold doors are pre-drilled and are supplied with hardware and tracks. Bifold and Louvre Doors are both presented with open louvres.

Plantation doors are preferred by those in the trade and benefits include:

- 5 year warranty
- · Ideal for use in offices as storage and screening
- All Bifold Louvre doors come complete with high quality brass hardware
- For our comprehensive warranty refer to www.plantation.co.nz or contact us directly
- Contact us NOW for outlets nationwide who can provide service and pricing


BIFOLD OPEN LOUVRES: Pre-drilled Including Tracking, Hardware



CODE	WIDTH	
BL 610	610mm	
BL 710	710mm	
BL 760	760mm	
BL 810	810mm	
MEASUREMENTS:		
Stile	35 x 32mm	
Rail	93 x 27mm	
Slats	4 x 30mm	Height to fit 1980mm including track

height to fit between 2005 – 2035mm including track – check actual door labelling to be accurate.

OPEN LOUVRE DOORS



CODE	WIDTH		
OL 410 OL 460	410mm 460mm		
	OL 610 610mm MEASUREMENTS:		
Stile Top Rail Mid Rail Bottom Rail Slats	44 x 35mm 67 x 27mm 92 x 27mm 119 x 27mm 6 x 30mm	All Heights to fit 1980mm	



A division of Parkwood Products Ltd.

PO Box 672, Wanganui 4540

T: 09 262 3545 F: 09 262 2798 E: sales@plantation.co.nz Freephone: **0800 4 DOORZ 0800 436 679**